

2020 Deloitte Technology Fast 500™

Recognizing growth and innovation



Private vs. public Public Private

Percentage of companies

73% ••••••• 27% **Top 100 companies**

80%

3-year growth rate

→106,508%

175% •

of 1,000% or higher

companies had a growth rate

private equity funding in their history

of companies received venture capital/

Digital content/media/ Medical **Electronic** Communications/

81%

entertainment devices devices/hardware

Winners by industry

Software

& SaaS

Biotechnology/

pharmaceutical

networking

Energy

tech













33%

Digital

platforms

23%

Enterprise

infrastructure &

productivity

71%

Remains the leading industry with 353 companies

Software

And is on the rise with a 300 increase from last year

15%

Software sub-sectors

12%

11%


Security

6%

Consumer

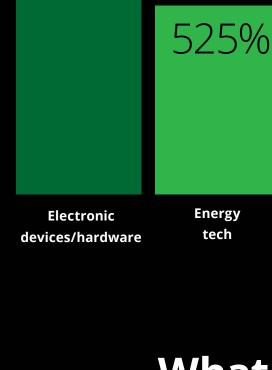
software

Fintech Data analytics



growth rate—by industry

3-year median percentage



Energy tech

465% **Software** & SaaS

Biotechnology/ pharmaceutical

426% 378% Communications/ networking

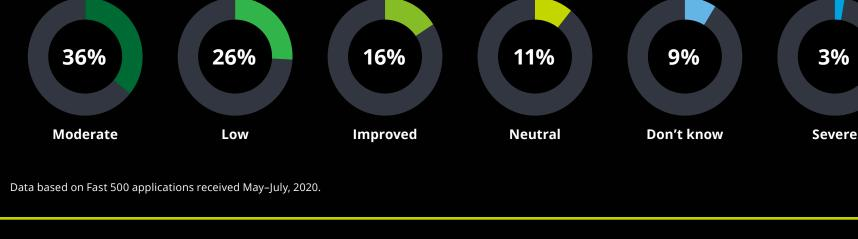
Medical

devices

Digital content/media/

entertainment

What do you expect the business impact of Covid-19 to be?



Deloitte.